
SILICON SMALL SIGNAL N-CHANNEL JFET



2N4393C1

- Hermetic Surface Mounted Package.
- Designed For High Reliability and Space Applications.
- Screening Options Available.

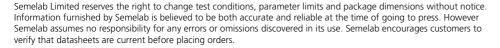


ABSOLUTE MAXIMUM RATINGS (T_A = 25°C unless otherwise stated)

		, , , , , , , , , , , , , , , , , , ,	
VDS	Drain – Source Voltage		40V
V_{GS}	Gate – Source Voltage		-40V
V_{GD}	Gate – Drain Voltage		-40V
IG	Gate Current		50mA
P_{D}	Total Power Dissipation at	$T_A = 25$ °C	300mW
		Derate Above 25°C	2mW/°C
TJ	Junction Temperature Range		-55 to +175°C
T _{stg}	Storage Temperature Range		-65 to +200°C

THERMAL PROPERTIES

Symbols	Parameters	Min.	Тур.	Мах.	Units
R _{0JA}	Thermal Resistance, Junction To Ambient			500	°C/W





SILICON SMALL SIGNAL N-CHANNEL JFET 2N4393C1



ELECTRICAL CHARACTERISTICS (T_A = 25°C unless otherwise stated)

Symbols	Parameters	Test Condi	Test Conditions		Тур	Max.	Units
V _(BR) GSS	Gate – Source Breakdown Voltage	V _{DS} = 0V	I _G = 1.0μΑ	-40			V
V _{GS(off)}	Gate – Source Cut-off Voltage	V _{DS} = 20V	$I_D = 1.0nA$	-0.5		-3	V
I _{DSS} ⁽¹⁾	Saturation Drain Current	V _{DS} = 20V	$V_{GS} = 0V$	5		30	mA
I _{GSS}	Gate Reverse Current	$V_{DS} = 0V$	$V_{GS} = -20V$			-100	рА
			$T_A = 150$ °C			-200	nA
I _{D(off)}	Drain Cut-off Current	V _{DS} = 20V	V _{GS} = -5V			100	рА
			$T_A = 150$ °C			200	nA
V _{DS(on)}	Drain – Source On Voltage	V _{GS} = 0V	$I_D = 3mA$			0.4	V
R _{DS(on)}	Drain – Source On Resistance	V _{GS} = 0	I _D = 1.0mA			100	Ω

DYNAMIC CHARACTERISTICS

C _{iss}	Common – Source Input Capacitance	$V_{DS} = 20V$ f = 1.0MHz	$V_{GS} = 0V$		26	ρF
C _{rss}	Common – Source Reverse Transfer Capacitance	$V_{DS} = 0V$ f = 1.0MHz	$V_{GS} = -5V$		5	ρi
R _{DS(on)}	Drain – Source On Resistance	$V_{GS} = 0$ f = 1.0KHz	I _D = 0A		100	Ω
ē _n (2)	Equivalent Input Noise Voltage	$V_{DG} = 10V$ f = 1.0KHz	I _D = 1.0mA	3		<u>nV</u> √Hz
t _r	Rise Time				5	
^t d(on)	Turn-on Delay Time	$V_{DD} = 10V$ $V_{GS} = 0V$	$V_{GSX} = -5V$ $I_{D(on)} = 3mA$		15	nc
t _f	Fall Time	$V_{GS} = 0V$	$I_{D(on)} = 3mA$		30	ns
^t d(off)	Turn-off Delay Time		_		50	

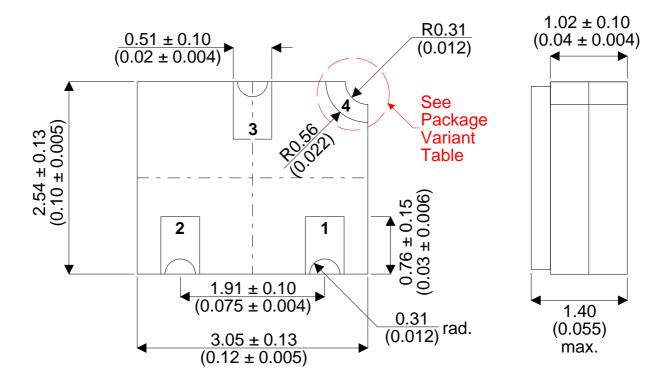
- (1) Pulse Width \leq 300us, $\delta \leq$ 2%
- (2) By design only, not a production test.

SILICON SMALL SIGNAL N-CHANNEL JFET 2N4393C1



MECHANICAL DATA

Dimensions in mm (inches)



C1 Underside View

PACKAGE VARIANT TABLE

Variant	Pad 1	Pad 2	Pad 3	Pad 4
Α	Drain	Source	Gate	No Pad (3-Pins Only)
В	Drain	Source	Gate	Lid Contact *
C	Source	Drain	Gate	No Pad (3-Pins Only)
D	Source	Drain	Gate	Lid Contact *

^{*} The additional contact provides a connection to the lid in the application. Connecting the metal lid to a known electrical potential stops deep dielectric discharge in space applications; see the Space Weather link www.semelab.co.uk/mil/lcc1_4 on the Semelab web site. Package variant to be specified at order.

SILICON SMALL SIGNAL N-CHANNEL JFET 2N4393C1



SCREENING OPTIONS

Space Level (JQRS/ESA) and High Reliability options are available in accordance with the <u>High Reliability and Screening Options Handbook</u> available for download from the from the TT electronics Semelab web site.

ESA Quality Level Products are based on the testing procedures specified in the generic ESCC 5000 and in the corresponding part detail specifications.

Semelabs QR216 and QR217 processing specifications (JQRS), in conjunction with the companies ISO 9001:2000 approval present a viable alternative to the American MIL-PRF-19500 space level processing.

QR217 (Space Level Quality Conformance) is based on the quality conformance inspection requirements of MIL-PRF-19500 groups A (table V), B (table VIa), C (table VII) and also ESA / ESCC 5000 (chart F4) lot validation tests.

QR216 (Space Level Screening) is based on the screening requirements of MIL-PRF-19500 (table IV) and also ESA /ESCC 5000 (chart F3).

JQRS parts are processed to the device data sheet and screened to QR216 with conformance testing to Q217 groups A and B in accordance with MIL-STD-750 methods and procedures.

Additional conformance options are available, for example Pre-Cap Visual Inspection, Buy-Off Visit or Data Packs. These are chargeable and must be specified at the order stage (See Ordering Information). Minimum order quantities may apply.

Alternative or additional customer specific conformance or screening requirements would be considered. Contact Semelab sales with enquires.

MARKING DETAILS

Screened parts are typically marked with specification number, serial number (or week of seal) as shown in the example below. All non screened parts are printed with three characters only eg. 22A.

Customer specific marking requirements can be arranged at time of order but is approximately limited to two lines of 7 Characters. This is to ensure text remains readable..

Example Marking:



ORDERING INFORMATION

Part number is built from part, package variant and screening level. The part number can be extended to include the additional options as shown below.

Type – See Electrical Stability Characteristics Table Package Variant – See Mechanical Data Screening Level – See Screening Options (ESA / JQRS)

Additional Options:

Customer Pre-Cap Visual Inspection	.CVP
Customer Buy-Off visit	.CVB
Data Pack	, .DA
Solderability Samples	.SS
Scanning Electron Microscopy	.SEM
Radiography (X-ray)	.XRAY
Total Dose Radiation Test	.RAD
MIL-PRF-19500 (QR217)	
Group B charge	.GRPB
Group B destructive mechanical samples	.GBDM (12 pieces)
Group C charge	.GRPC
Group C destructive electrical samples	.GCDE (12 pieces)
Group C destructive mechanical samples	.GCDM (6 pieces)
ESA/ESCC	
Lot Validation Testing (subgroup 1) charge	.LVT1
LVT1 destructive samples (environmental)	.L1DE (15 pieces)
LVT1 destructive samples (mechanical)	.L1DM (15 pieces)
Lot Validation Testing (subgroup 2) charge	LVT2
LVT2 endurance samples (electrical)	.L2D (15 pieces)
Lot Validation Testing (subgroup 3) charge	LVT3
LVT3 destructive samples (mechanical)	.L3D (5 pieces)

Additional Option Notes:

- 1) All 'Additional Options' are chargeable and must be specified at order stage.
- 2) When Group B,C or LVT is required, additional electrical and mechanical destructive samples must be ordered
- 3) All destructive samples are marked the same as other production parts unless otherwise requested.

Example ordering information:

The following example is for the 2N4393C1 part, package variant D, JQRS screening, additional Group C conformance testing and a Data pack.

Part Numbers:

2N4393C1D-JQRS (Include quantity for flight parts) 2N4393C1D-JQRS.GRPC (chargeable conformance option) 2N4393C1D-JQRS.GCDE (charge for destructive parts) 2N4393C1D-JQRS.GCDM (charge for destructive parts) 2N4393C1D-JQRS.DA (charge for Data pack)

Customers with any specific requirements (e.g. marking, package or screening) may be supplied with a similar alternative part number (there is maximum 20 character limit to part numbers). Contact Semelab sales with all enquiries

High Reliability and Screening Options Handbook link: http://www.semelab.co.uk/pdf/misc/documents/hirel_and_screening_options.pdf